

Liverpool Everyman

MAINHOUSE TECHNICAL SPECIFICATIONS AND EQUIPMENT LISTS

LMTT does not guarantee that all or any of these facilities or equipment will be available or suitable for the purposes of the visiting company. A visiting company should, in all cases, check with LMTT Technical Management to ensure the information contained herein is up to date and correct. At times some equipment detailed in this document may be temporarily unavailable.

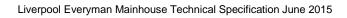
Liverpool Everyman	Everyman Stage Door	Stage Door
5-11 Hope Street	Arrad Street	0151 708 0338
Liverpool	Liverpool	
L1 9BH	L7 7JE	
	Please use Hope Street	
	address for deliveries.	

Technical Contacts

Please email all enquiries to technicalHOD@everymanplayhouse.com

Technical Director - Jeff Salmon	Senior Production Manager – Sean Pritchard
Head of AV – Jennifer Tallon Cahill	Head Of Stage – Geoff Dennard
Head of Lighting – Kay Haynes	Head Of Wardrobe- Jacqui Davies
Company Manager- Sarah Lewis	

Contents	Page
Working regulations	2
Auditorium info/Access/Wardrobe	3-4
Stage information	5
Stage Equipment	6
Lighting	7-9
Sound/Comms/AV	10-14



Working regulations

It is essential the following regulations and restrictions are noted by all visiting companies. Please ensure that any relevant personnel are made aware of the following.

Working time

Please note that in accordance with Working Time Regulations 1998 an 11 hour break between working shifts must be scheduled for all members of staff. Furthermore, suitable breaks within shifts must be scheduled to ensure welfare of all staff and all schedules must be agreed in advance. Calls which contravene these rules, and subsequent costs, should be discussed and agreed prior to arrival.

Noise at work

Please note that in accordance with the Noise at Work Regulations 1989, the Control of Noise at Work Regulations 2005, and for the benefit and care of all staff and members of the public, LMTT reserves the right to monitor and if necessary limit the sound levels for any given performance.

Working at Height

A risk assessment for working at height for each production is required which should identify any particular hazard areas such as traps or changes of levels in stage floors and the control measures to safely perform tasks.

Loading/unloading

As per BECTU/TMA Code of Conduct pertaining to get ins/get outs -

The visiting company will have ensured the truck is safely packed, with no dangerously balanced items at risk of falling and injuring any member of any crew.

A plan of the truck, showing the distribution of items within the truck will be provided in advance.

The visiting company will have ensured that boxes, skips and flight cases are safely packed to avoid any unbalanced loads.

Weight should be indicated on each item.

LMTT will provide lighting should there not be suitable internal lighting on the truck.



Auditorium information

Maximum capacity (Standard thrust configuration)407Stalls capacity271Circle capacity136Maximum capacity (Mini thrust configuration)472Stalls capacity336Circle capacity136

There can be wheelchair positions in the stalls. Please contact Rebbecca Conneely, Head of Communications and Sales (<u>r.conneely@everymanplayhouse.com</u>) for more info on seating issues.

Delivery and Access

Trailer access to the Everyman is via the Arrad St address above and any other deliveries should be directed to Stage Door.

Loading and unloading is done at trailer height into the dock which has direct access to the stage via a 3500mm x 6400mm door.

Wardrobe Facilities

The Everyman has an un-manned laundry room situated on the third floor. This consists of a hot box, a washing machine, a spin dryer and a tumble dryer (all professional laundry equipment), along with hand washing facilities. There is also a dedicated wardrobe maintenance room on the fifth floor complete with various sewing machines, over lockers, ironing facilities, a spray booth, ozone cleaning cabinet, washing and drying machines, cutting tables, a fitting room, portable and fixed costume rails, and a stage management small prop making station. Use of the facilities in this room can be arranged via our Head of Wardrobe.

Dressing Rooms

The Everyman has 5 dressing rooms - 4 situated on the 3rd floor and one accessible on the 1st floor, details listed below. All come complete with clothes rails, chairs, illuminated mirrors, wash basins and shower. Each floor has toilet facilities and drink water dispenser. There is an accessible shower and toilet on both stage level and the 3rd floor. All dressing rooms have coded door locks which will be issued by stage door to the company/tour manager upon arrival. There is a lockable cupboard for each place in each dressing room, keys can be issued by the theatres company manger on request.

1964 – Accessible (5 seats)	Stage level
1974 (7 seats)	3 rd Floor
1984 (3 seats)	3 rd Floor
1994 (4 seats)	3 rd Floor
2004 (4 seats)	3 rd Floor



Smoking Policy

Smoking is not allowed in our buildings at any time

By prior arrangement, during a performance where it forms an essential part of the action, smoking may be allowed – this must be backed up with the relevant H&S documentation.

Stage Information (Standard Thrust Configuration)

Stage depth	10.50m
Wing to wing upstage	17.00m
Thrust width	9.25m
Fly Tower Grid height	13.50m
Maximum US Flying Height	12.70m
Standard flying width	11.50m
Extended flying width	13.20m
Dock door to workshop US	3.50m x 6.4

The stage floor consists of a modular staging units which can be reconfigured for the various theatre seating layouts. Please contact LMTT Technical Management for full details of the stage configurations and trap locations. The stage must be left in standard thrust configuration and any costs for reinstatement of staging will be recharged to the visiting company.

Flying System

Automation System

10 fly bars 500kg UDL per bar operated by Stage Technologies BigTow winches 8 x 250kg SWL Stage Technologies Tiptow point hoists 4 x 1000kg SWL Stage Technologies CH:i vari-speed chain hoists

The above equipment is controlled by a Stage Technologies e-chameleon automated system via a Nomad control desk or Solo Wireless control. The automation desk is operated from the Technical Bridge level.

Chain Hoists

8 x 1000kg SWL Loadguard chain hoists2 x 250kg SWL Loadguard chain hoists2 x Guardian 4 way controllers plus associated cabling

Rigging

2 x Hemp linesets for manual flying Comprehensive stock of rigging tackle available, please contact the Head of Stage for specific details.

Power

125A 3ph supply in fly tower
125A 3ph supply in thrust grid
125A 3ph supply in S/L wing
32A single phase in S/R wing
125A 3ph supply in substage with 4 x 32A 3ph distro
Dedicated power in both thrust grid and fly grid for point hoists
Dedicated power in thrust grid for vari-speed chain hoists
32A 3ph at stage level (from workshop) for Guardian controllers for Loadguards

Masking/soft goods

Number	Item	Width (m)	Height (m)
1	White Cyc	11.5	6.25
3	Full Black	11.5	6.25
1	White Gauze	11.5	6.25
1	Black Gauze	11.5	6.25
2	Black Truss Border	12.5	0.61
3	Black Border	12.5	2
6	Black Leg	2.3	8

Other

Total Fabrications 30x30 OV truss made up of 2 lengths at 4m; 6 lengths at 3m; 8 lengths at 2m; 2 lengths at 1m; 6 x universal corner blocks; 6 x base plates; eggs, pins and clips to suit.

Access Equipment

Genie GR20 mobile elevated work platform Genie AWP20 push along work platform 12 rung Zarges Skymaster x1 8 rung Zarges Skymaster x4 12 tread A-frame stepladder x2 10 tread A-frame stepladder x2 5 tread A-frame stepladder x2

The Genie GR20 and AWP20 may only be operated by holders of a current IPAF certificate in the relevant category. Please provide full details of IPAF certification prior to arrival and visiting company staff must carry their IPAF photo card at all times when operating equipment.



Lighting Equipment

Profiles

ETC S4 750w 19° fixed profile	10
ETC S4 750w 26° fixed profile	20
ETC S4 750w 36° fixed profile	20
ETC S4 750w 15-30° Zoom profile	12
ETC S4 750w 25-50° Zoom profile	12
ETC S4 mini 50w 36°	12

There is a selection of 'A' (x12) and 'B' (x30) size gobo holders available for S4 profiles

Fresnel's

All Fresnel's come complete with barn doors

ETC S4 750 9-52° Fresnel Selecon Acclaim 650w 6-60° Fresnel RJ 310 1.2k 6-46° Fresnel RJ 329 2k 7-49° Fresnel	12 6 44 12
RJ 350 5k 10-54° Fresnel	2
Other	20
James Thomas Par 64 CP61	20
James Thomas Par 64 CP62	20

Automation & LED (Please check for availability)

Mac Viper Wash DX	6
Mac Viper Performance	5
Mac TW1 80v (with standard lens)	3
ETC S4 LED Lustr+ profile 19° or 50° EDLT	12

ETC S4 LED Lustr+ with Cyc attachment	10
ETC Seledor Lustr 42 battens	8
(Selection of H20, H40 and H80 Lens)	

Accessories

<u>Scrollers</u>	
Rainbow 8" Pro2	24
Rainbow 12" Pro2	2
8" back plates for S4 fixed profiles	12
ETC S4 Lens Tubes	
14°	12
50°	16
70°	6
90°	6



Top Hat for S4 fixed profiles	12
Top Hat for S4 zoom profiles	12
Top Hat for Par 64	8
Half Hat for S4 fixed profiles	8
Half Hat for S4 zoom profiles	8
S4 Irises	10
Tank Trap	10

Control

1 ETC GIO

DMX distribution to all areas via 5 10-way DMX splitters (1 in, 10 out units with loop through) Ethernet distribution to all areas via 3 24-way Cat5 TPOE unmanaged switch House lights are dimmed via an ETC Unison Paradigm dimmer system that can be controlled by the lighting desk or manually via 5 pre-set control positions

Dimming and Power Distribution

ETC Sensor CE+ dimming system with outlets to all areas (some duplicated sockets).

- 268 3kW dimmers
- 16 5kW dimmers
- 96 3kW Non dim circuits
- 4 5kw Non dim circuits

All 5kW outlets (Dim and Relay) are 32amp CEEform. 3kW outlets are 16amp CEEform or 6way Socapex outlets.

Effects (Please check availability)

2 x Phillips Showline SL Nitro 310 360w LED Strobe

- 1 x Martin AF-Mk2 DMX fan
- 1 x Le Maitre MVS DMX haze machine
- 1 x Jem ZR44 Smoke machine
- 2 x Le Maitre mini mist

Note: Consumables will be charged at cost.

Colour/Gobo

The Everyman has a very limited stock of colour and gobo's please contact the Head of Lighting for further information.

Electrical Equipment

In accordance with the Electricity at Work Regulations, all mains powered equipment brought into the Playhouse must be electrically safe. Evidence may be asked for that relevant safety tests have been carried out. A member of LMTT technical staff may refuse the use of any equipment if they consider it to be unsafe, or in the absence of appropriate certification.



Sound Equipment

The sound control position is located in the control room – a stalls mixing position can be arranged by prior agreement only, as removal of 9 seats is required to accommodate the SD10 or 3 seats to the auditorium left for the SD11.

Mixers (Please check for availability)

- 1 DiGiCo SD10 software version 634 c/w WAVES expansion card
- 2 DiGiCo SD11i software version 685
- 1 DiGiCo D rack

Stageboxes

4 12 way multipin

Outboard Equipment (Please check for availability)

- 1 WAVES SoundGrid Server and "Essential" plug-ins bundle.
- 4 Drawmer DL241 compressor
- 2 Drawmer DS404 quad gate
- 1 Lexicon MPX550 digital reverb
- 2 Yamaha SPX2000 Multi FX
- 2 Yamaha SPX990 FX units
- 1 XTA G600 graphic equaliser

Main System

Amps

3x D6, 1x D12 installed in amp room plus x2 flight case each containing 1x D12 and 4x D6

Speakers

D&B T10	12 (7 currently rigged as circle fill)
D&B T-Sub	2
D&B B4	4 (2 currently under L&R seating)
D&B E18	2 (currently L&R on the overheard walkway)
D&B Q7	4 (currently rigged overhead main fill, mono)
D&B C7	2 (currently rigged as L&R)
D&B E5	14 (currently rigged as surrounds)
D&B E4	14
D&B E12	6

The Everyman has the d&b R60 Rope CANBUS interface for remote control of d&b equipment.

Other Equipment (Please check for availability)

K&M speaker stands	2
RCF ART 312-A Mk III	4 (currently used for FOH events)
RCF SUB 705	2
Roland M200i	1 (16 Channel with 16GB ipad3) (currently in recording studio)
IMac	1 (in recording studio)
Genelec 8040	2 (in recording studio)

Playback (Please check for availability)

Rack 1

Fightcase with 2 Mac Pros using Qlab 3 Pro Bundle, Video switcher 48 way I/O USB MADI USB extender Remote playback trigger APC Smart-ups 750VA LCD RM 2U 230V - 15mins backup power Monitor

Rack 2

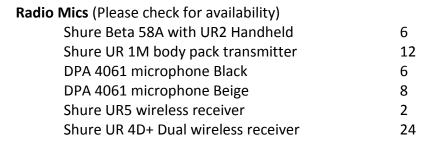
Flightcase with 2 Macmini using Qlab 3 Pro Bundle 48 way I/O USB MADI Audio, video and control switch over button USB Extender Remote playback trigger APC Smart-ups 750VA LCD RM 2U 230V - 15mins back up power Monitor

Mics	(Please check for availability)	
	Shure 58 Beta	8
	Shure SM57	4
	AKG 414XLS	2
	AKG C391b	2
	Audio Technica ATM350	2
	AKG C747 V11	4

DI

BSS AR133

8



<u>Ch 21</u>

Equipment Used – Shure G1E 470-530 MHz

470.525 MHz 472.675 MHz 473.550 MHz 474.250 MHz 474.625 MHz 476.950 MHz 477.550 MHz

475.375 MHz 471.350 MHz

<u>Ch 24</u>

Equipment Used – Shure G1E 470-530 MHz

494.300 MHz 499.300 MHz 500.675 MHz 501.200 MHz 496.375 MHz

<u>Ch 27</u>

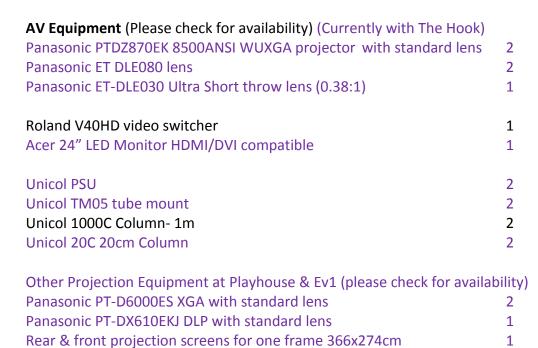
Equipment Used – Shure G1E 470-530 MHz

518.250 MHz 518.825 MHz 519.175 MHz 521.150 MHz 522.475 MHz 523.300 MHz

Mic stands	
K&M Boom	
K&M heavy duty	2
K&M low level	2
K&M table top with heavy base	2
K&M round base stand	2
K&M high quality	4
Musical Instruments	
Takemine electro-acoustic guitar	1
Crafter electro-acoustic guitar	1
Fender LH electro-acoustic guitar	1
Fender Telecaster Deluxe guitar	1
Gibson SG	1
Squire Telecaster guitar	1
Fender Jazz Bass	1
Pod H500 guitar effects pedals	2
Yamaha Tenor Sax	1
Roland TD-20 V-Drums package (c/w TD-20D Expansion)	1
Roland Rd-700GX Electric Piano	1
Korg Triton Extreme keyboard	1

Sound Power

32A single up stage right32A single in control roomThere is ample dedicated AV 13A power around the building.



Communications

The stage management prompt desk can be situated in the circle control booth and in most positions around the auditorium depending on the seating set up for the show. It contains 24 cue lights and 2 stage video monitors.

Comms are Clearcom; 9 wired packs and 9 Freespeak wireless packs. Various headsets.